


www.LiTechPower.com E-mail: info@LiTechPower.com



Specification of

LiTech Power Li-ion 14S1P 51.8V 2200mAh Battery Pack

Model No.: LP-30452



Tel: +86 769 8203 3052 Fax: +86 769 82033050 www.LiTechPower.com

info@LiTechPower.com

www.LiTechPower.com E-mail: info@LiTechPower.com



1. General

LP-30452 is a 14S1P Lithium-Ion rechargeable Battery Pack with Battery Management System integrated, nominal voltage at 51.8V, rated capacity at 2200mAh, with 15cm long 16AWG open wires for charge and discharge (it comes with bare leads in default but connector can be customized accordingly), terminated with xx connector for charge and xx connector for discharge, charge & discharge from same terminal.

- Battery Cell:Chinese18650 2200mAH
- BMS: BesTech Power HCX-DXXX

2. Battery Pack basic characteristics

	Nominal Capacity: 2200mAh	
2.1 Capacity	Minimum Capacity: 2150mAh	
2.2 Nominal Voltage	51.8V	
2.3 Internal impedance	$\leq 60 m \Omega$	
2.4 Discharge Cut-off Voltage	39.2V	
2.5 Max Charge Cut-off Voltage	58.8V	
2.6 Max. Continuous Charge Current	≤ 1A (suggested value for better lifespan, cell is at rated 0.5C charge)	
2.7 Max. Continuous Discharge Current	5A	
2.8 Max. Discharge Peak Current	8A for 5 seconds	
500 @ 100% DOD 2.9 Cycle Life 1000 @ 80% DOD 1500 @ 70% DOD	≥ 500 cycles After 500 cycles in 100% DOD charge and discharge at rated current with 25±3°C and within 45%-50% huminity enveriment, the residual discharge capacity is above 80% of nominal capacity	
2.10 Protections	All protections adopted, please check Specs. of the BMS as below	
2.11 Weight	1200g ± 50g	
2.12 Max. Dimension	138 x 130x 31 mm(L*W*T) (Dimension Tolerance ± 3mm)	
	Charge -0°C ~ 45°C	
2.13 Operating Temperature (cut off points)	Discharge -20°C ~ 60°C	
	Within 1 month -5°C ~ 35°C	
2.14 Storage Temperature (recommend)	Within 6 months 0°C ~ 35°C	

LiTech Power Co., Ltd

Factory Dongguan: 4F, Bldg B, RuiXin HengYe Industrial Park, TaiXing Rd # 18A, ShiGu District, TangXia Town, DongGuan, China

Factory Shenzhen: 3F, Bldg 3, Fulian Industrial Park, Heping Industrial area, Jianhui Rd, Longhua, ShenZhen, China

Tel: +86 769 8203 3052 | Fax: +86 769 82033050

www.LiTechPower.com | info@LiTechPower.com

www.LiTechPower.com E-mail: info@LiTechPower.com



3. BMS Parameters

1 over charge protection voltage 4.20V ± 25mV 2 over charge recovery voltage 4.08V ± 50mV 3 over charge protection delay time 80ms - 120ms 4 over discharge protection voltage 2.8V ± 50mV 5 over discharge recovery voltage 2.9V ± 100mV 6 max. continuous discharge &Charge current 5A disacharge &1A charge 7 over current protection current OCD: 5-8A 8 over discharge protection delay time 40ms-100ms 9 short-circuit protection delay time 10ms - 20ms 10 static self-consumption current I < 6.0uA 11 PCB internal resistance R < 65mΩ 12 passive balancing 126mA ± 15mA @ 4.08V ± 0.025V 13 temperature switch (±3°C) / NTC (B=3435) Charge: -0~45°C Discharge: -20~60°C 14 E-switch NO	Item	Content	Criterion
3 over charge protection delay time 80ms - 120ms 4 over discharge protection voltage 2.8V ± 50mV 5 over discharge recovery voltage 2.9V ± 100mV 6 max. continuous discharge &Charge current 5A dsiacharge &1A charge 7 over current protection current OCD: 5-8A 8 over discharge protection delay time 40ms-100ms 9 short-circuit protection delay time 10ms - 20ms 10 static self-consumption current I < 6.0uA	1	over charge protection voltage	4.20V ± 25mV
4over discharge protection voltage $2.8V \pm 50mV$ 5over discharge recovery voltage $2.9V \pm 100mV$ 6max. continuous discharge &Charge current $5A$ dsiacharge &1A charge7over current protection currentOCD: 5-8A8over discharge protection delay time $40ms-100ms$ 9short-circuit protection delay time $10ms - 20ms$ 10static self-consumption current $I < 6.0uA$ 11PCB internal resistance $R < 65m\Omega$ 12passive balancing $126mA \pm 15mA @ 4.08V \pm 0.025V$ 13temperature switch ($\pm 3^{\circ}C$) / NTC (B=3435)Charge: -0~45^{\circ}C Discharge: -20~60^{\circ}C}	2	over charge recovery voltage	4.08V ± 50mV
5 over discharge recovery voltage 2.9V ± 100mV 6 max. continuous discharge &Charge current 5A dsiacharge &1A charge 7 over current protection current OCD: 5-8A 8 over discharge protection delay time 40ms-100ms 9 short-circuit protection delay time 10ms - 20ms 10 static self-consumption current I < 6.0uA	3	over charge protection delay time	80ms - 120ms
6max. continuous discharge &Charge current5A dsiacharge &1A charge7over current protection currentOCD: 5-8A8over discharge protection delay time40ms-100ms9short-circuit protection delay time10ms - 20ms10static self-consumption currentI < 6.0uA	4	over discharge protection voltage	2.8V ± 50mV
7over current protection currentOCD: 5-8A8over discharge protection delay time 40ms-100ms 9short-circuit protection delay time $10\text{ms} - 20\text{ms}$ 10static self-consumption current $I < 6.0\text{uA}$ 11PCB internal resistance $R < 65\text{m}\Omega$ 12passive balancing $126\text{mA} \pm 15\text{mA} @ 4.08V \pm 0.025V$ 13temperature switch $(\pm 3^\circ\text{C}) / \text{NTC}$ (B=3435)Charge: $-0\sim 45^\circ\text{C}$ Discharge: $-20\sim 60^\circ\text{C}$	5	over discharge recovery voltage	2.9V ± 100mV
8 over discharge protection delay time 40ms-100ms 9 short-circuit protection delay time 10ms - 20ms 10 static self-consumption current I < 6.0uA	6	max. continuous discharge &Charge current	5A dsiacharge &1A charge
9short-circuit protection delay time10ms - 20ms10static self-consumption current $I < 6.0$ uA11PCB internal resistance $R < 65m\Omega$ 12passive balancing $126mA \pm 15mA @ 4.08V \pm 0.025V$ 13temperature switch $(\pm 3^{\circ}C) / NTC$ (B=3435)Charge: -0~45^{\circ}C Discharge: -20~60^{\circ}C	7	over current protection current	OCD: 5-8A
10static self-consumption currentI < 6.0uA 11PCB internal resistanceR < $65 \text{m}\Omega$ 12passive balancing126mA ± 15mA @ $4.08\text{V} \pm 0.025\text{V}$ 13temperature switch (±3°C) / NTC (B=3435)Charge: -0~45°C Discharge: -20~60°C	8	over discharge protection delay time	40ms-100ms
11PCB internal resistance $R < 65m\Omega$ 12passive balancing $126mA \pm 15mA @ 4.08V \pm 0.025V$ 13temperature switch ($\pm 3^{\circ}$ C) / NTC (B=3435)Charge: -0~45^{\circ}C Discharge: -20~60°C	9	short-circuit protection delay time	10ms - 20ms
12 passive balancing 126mA ± 15mA @ 4.08V ± 0.025V 13 temperature switch (±3°C) / NTC (B=3435) Charge: -0~45°C Discharge: -20~60°C	10	static self-consumption current	I < 6.0uA
13 temperature switch (±3°C) / NTC (B=3435) Charge: -0~45°C Discharge: -20~60°C	11	PCB internal resistance	R < 65mΩ
	12	passive balancing	126mA ± 15mA @ 4.08V ± 0.025V
14 E-switch NO	13	temperature switch (±3°C) / NTC (B=3435)	Charge: -0~45°C Discharge: -20~60°C
	14	E-switch	NO

4. Battery Pack Construction

* Cable: Discharge @16AWG, 10-15cm,

* Connector: It comes with open bare lead in default but connector can be customized accordingly.

LiTech Power Co., Ltd

Factory Dongguan: 4F, Bldg B, RuiXin HengYe Industrial Park, TaiXing Rd # 18A, ShiGu District, TangXia Town, DongGuan, China Factory Shenzhen: 3F, Bldg 3, Fulian Industrial Park, Heping Industrial area, Jianhui Rd, Longhua, ShenZhen, China


Tel: +86 769 8203 3052 | Fax: +86 769 82033050

www.LiTechPower.com | info@LiTechPower.com

www.LiTechPower.com E-mail: info@LiTechPower.com



4.1 Battery Pack Construction Illustration & Labels



LiTech Power Co., Ltd

Factory Dongguan: 4F, Bldg B, RuiXin HengYe Industrial Park, TaiXing Rd # 18A, ShiGu District, TangXia Town, DongGuan, China Factory Shenzhen: 3F, Bldg 3, Fulian Industrial Park, Heping Industrial area, Jianhui Rd, Longhua, ShenZhen, China

Fax: +86 769 82033050

Tel: +86 769 8203 3052

www.LiTechPower.com info@LiTechPower.com

www.LiTechPower.com E-mail: info@LiTechPower.com



5. Standard test conditions

Any tests are to be conducted with new batteries that have not been cycled more than five times in one month before the test. Unless otherwise defined, test and measurements done under a temperature of $20 \pm 5^{\circ}$ C and relative humidity of 45~85%. If it is judged that the test results are not affected by such conditions, the tests may be conducted at Ambient Temperature: $25 \pm 5^{\circ}$ C; Relative Humidity: $65 \pm 20\%$.


5.1 Standard Charge:	Constant Current and Constant Voltage (CC/CV) Current = 1A End-up Voltage = 58.8V total / 4.20V (per cell) End Current = 15mA
5.2 Standard Discharge:	Constant Current (CC) Current = 5A End Voltage =39.2V total / 2.8V (per cell)

6. Transportation

The rated energy of the accumulator is Hazardous / Dangerous Goods for shipping, therefore you need strictly transport them (by road, by railway, by sea and by air) with special handling procedures, restrictions on shipping procedures are always needed. BUT Violent shaking, bumping, rain and flaring sun shall be forbidden during the transportation. Keep the battery less than 30% charged, according to IATA shipping regulations.

Transport classification:

UN Class: 9 Class | UN number: UN3480



LiTech Power Co., Ltd

Factory Dongguan: 4F, Bldg B, RuiXin HengYe Industrial Park, TaiXing Rd # 18A, ShiGu District, TangXia Town, DongGuan, China Factory Shenzhen: 3F, Bldg 3, Fulian Industrial Park, Heping Industrial area, Jianhui Rd, Longhua, ShenZhen, China

Factory Shenzhen: 3F, Biog 3, Fullan Industrial Park, Heping Industrial area, Jiannul Rd, Longhua, Shenzhen, China

Tel: +86 769 8203 3052 | Fax: +86 769 82033050

www.LiTechPower.com | info@LiTechPower.com

www.LiTechPower.com E-mail: info@LiTechPower.com



7. Storage

Please keep the pack in the cool and dry environment: Within 1 month -5°C~35°C or Within 6 months 0°C~35°C, relative humidity ≤75%, please charge the battery pack regularly (every 30-45 days) to keep its chemistry active and longer lifespan.

8. Warranty

All LiTech Power products are covered by a one year limited warranty. The warranty covers premature failure due to defects in materials and / or workmanship. Any breakage caused by accidental damage or as a result of abuse or misuse is not covered. The warranty is limited to the original purchaser and is not transferable.

The warranty is void if the warranty sticker or soak-water-sticker is removed from the product or if the battery has been modified in any way. Please charge your battery directly after each use. Leaving your battery in discharged state will seriously and permanently damage its performance. Please note we cannot upheld warranty claims in these circumstances. Your battery will degrade over time and with use, such degradation is not covered by warranty.

9. Notice

The information in this specification subject to change without prior notice. The information contained in this document is for reference only and should not be used as a basis for product guarantee or warranty. For applications other than those described here, please consult LiTech Power directly.

10. Caution

* Please read the specification carefully before testing or using the battery, as improper handling of Lithium-ion battery may result in loss of efficiency, heating ignition, electrolyte leakage or even explosion.

* While testing the battery of charging and discharging, please use the testing equipment special for Li-ion battery. Do NOT use the ordinary source of constant current and constant voltage, which fails to restrict charge and discharge to battery in order to prevent the battery from being overcharged and over-discharged, triggering battery malfunction or explosion.

* When charging and discharging to the battery or packing it into the equipment, do NOT reverse the terminals of cathode and anode or it will make the battery overcharging and over-discharging, causing the battery to lose efficiency seriously and even explode.

* Do NOT weld the battery directly, do not disassembly the battery.

* Do NOT put the battery together with such metal products as necklace, hairpin, coin or screw in the pocket or in the bag; neither store them together. Do NOT connect the positive and negative electrode directly with such conductive materials as metal, or it may make the battery short-circuit.

* Do NOT beat, throw or trample the battery. Do NOT put the battery into the washing machine or the high-pressure container.

* Do NOT put the battery close to heat source, for instance, fire, heater etc. Do NOT use the battery under the circumstance of burning sun or the temperature exceeding 60°C, or it may cause the battery to generate heat, heating ignition and loss of efficiency.

* Do NOT get the battery wet or throw the battery into water. When not use, it should be placed in the dry and low temperature environment.

* While using, testing or preserving the battery, if you find the battery become hot, distribute smell, change color, deform or any other abnormality, please stop using or testing immediately, and attempt to isolate and keep away from the battery.

* If the battery leaks, the electrolyte gets into the eyes, do not rub eyes, instead, rinse the eyes with plenty of water, and seek medical service. If the electrolyte gets onto the skin or clothe, wash it with plenty of water immediately.

LiTech Power Co., Ltd

 Factory Dongguan: 4F, Bldg B, RuiXin HengYe Industrial Park, TaiXing Rd # 18A, ShiGu District, TangXia Town, DongGuan, China Factory Shenzhen: 3F, Bldg 3, Fulian Industrial Park, Heping Industrial area, Jianhui Rd, Longhua, ShenZhen, China Tel: +86 769 8203 3052 | Fax: +86 769 82033050

www.LiTechPower.com | info@LiTechPower.com